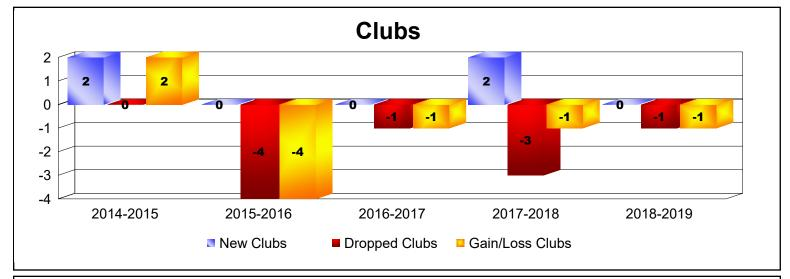
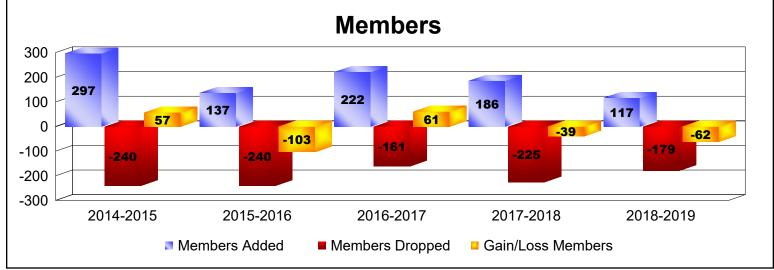
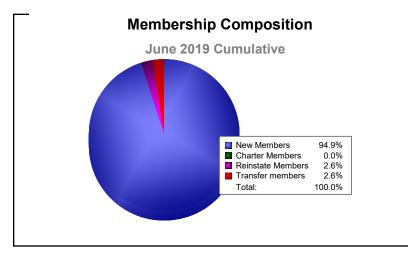
District LC 4

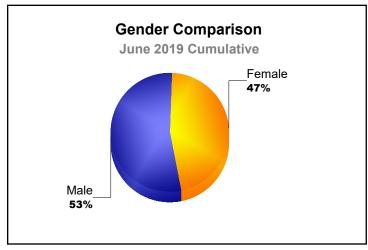
As of June 2019 Cumulative

Year	New Clubs	Dropped Clubs	Gain/ Loss Clubs	New Members	Charter Members	Reinstate Members	Transfer Members	Total Member Added	Total Members Dropped	Gain/ Loss Members
2014-2015	2	0	2	227	48	19	3	297	-240	57
2015-2016	0	-4	-4	127	4	4	2	137	-240	-103
2016-2017	0	-1	-1	218	1	2	1	222	-161	61
2017-2018	2	-3	-1	131	50	4	1	186	-225	-39
2018-2019	0	-1	-1	111	0	3	3	117	-179	-62
Average	1	-2	-1	163	21	6	2	192	-209	-17









MBR0065 Page 1 of 1 10/23/2019 1:29:17PM